

RESEARCH ARTICLE

OPEN ACCESS

Optimal germination conditions for monitoring seed viability in wild populations of fescues

Pablo Vivanco¹, Jose A. Oliveira² and Isaura Martín¹

¹ INIA-CSIC, Centro Nacional de Recursos Fitogenéticos (CRF). Apdo. 1045, 28805 Alcalá de Henares (Madrid), Spain ² Universidad de Oviedo, Dept. Biología de Organismos y Sistemas. c/ Gonzalo Gutiérrez Quirós, 33600 Mieres (Asturias), Spain

Abstract

Aim of study: Germination assays are vital in the management of material preserved in germplasm banks. The rules published by the International Seed Testing Association (ISTA) are generally those followed in such assays. In wild species, seed dormancy and inter-population variability increase the difficulty in estimating seed viability. The aim of the present work was to determine the germination requirements of the seeds from different wild populations of pasture grasses species.

Area of study: Northwestern Spain

Material and methods: Seeds from eight wild populations of different species of *Festuca*, all from northwestern Spain, were studied. Germination assays were performed under constant and alternating temperature conditions. Treatments for removing seed dormancy (cold stratification and gibberellic acid application) were also applied. A full parametric time-to event model was used for data analysis.

Main results: In general, the optimum environmental temperature for germination was around 15° C for the populations of *Festuca* group *ovina*, *F.* gr. *rubra* and *F. gigantea*; temperatures of 20-30°C had a negative effect. All the examined populations, except that of tall fescue (*Lolium arundinaceum*), showed non-deep physiological dormancy at suboptimal germination temperatures, but this was breakable by the application of gibberellic acid and by cold stratification.

Research highlights: There are clear inter- and intra-specific differences in germination requirements that might be associated with place of origin. The ISTA germination assay recommendations for wild members of fescues may not be the most appropriate.

Additional key words: pasture grasses; genebank; seed dormancy

Abbreviations used: CIAM (Centro de Investigaciones Agrarias de Mabegondo); GA₃ (gibberellic acid); Gmax (maximum germination percentage); ISTA (International Seed Testing Association); PGRFA (Plant Genetic Resources for Food and Agriculture)

Authors' contributions: Conceived and designed the study: IM and JAO. Performed the experiments and the statistical analysis: PV. Interpreted the data and wrote the paper: PV and IM. Revised and improved the manuscript: JAO. All authors read and approved the final manuscript.

Citation: Vivanco, P; Oliveira, JA; Martín, I (2021). Optimal germination conditions for monitoring seed viability in wild populations of fescues. Spanish Journal of Agricultural Research, Volume 19, Issue 3, e0804. https://doi.org/10.5424/sjar/2021193-18025

Received: 01 Mar 2021. Accepted: 05 Aug 2021.

Copyright © 2021 INIA. This is an open access article distributed under the terms of the Creative Commons Attribution 4.0 International (CC-by 4.0) License.

Funding agencies/institutions	Project / Grant
Instituto Nacional de Investigación y Tecnología Agraria y Alimentaria (INIA)	RFP2015-00008-C04-01

Competing interests: The authors have declared that no competing interests exist. **Correspondence** should be addressed to Isaura Martín: martin@inia.es

Introduction

Plant genetic resources for food and agriculture (PGRFA) are essential for maintaining and improving world food security and sustainable development, and play a central role in adapting agriculture and food production to climate change (FAO, 2010). For species producing orthodox seeds that withstand desiccation, seed storage is the preferred *ex situ* PGRFA conservation method; it is usually the most effective and least costly (Rao *et al.*, 2007).

Pasture grasses and forage species are recognised as a food resource since they support livestock. Although these species have not been subjected to the major selection and improvement efforts made with directly consumed crops (*i.e.*, grains, pulses, vegetables, etc.), they are just as important in food security terms. The preservation of their genetic richness is therefore vital (Batello *et al.*, 2007). According to the Second Report on the State of the World's Plant Genetic Resources for Food and Agriculture (FAO, 2010), there are more than 650,000 samples of forage species/pasture grass held in germplasm banks (accounting for 9% of all samples banked).

The genus *Festuca* encompasses some 450 species of pasture grass. The Iberian Peninsula is one of this genus' main centres of diversification (de Nova *et al.*, 2006). In Spain, the largest collection of pasture grasses is conserved in the germplasm bank at the *Centro de Investigaciones Agrarias de Mabegondo* (CIAM; Mabegondo, Spain); the centre has more than 1300 ecotypes, mostly collected from the Peninsular northwest (López Díaz *et al.*, 2010). A back-up copy of some of this material is held by the *Centro Nacional de Recursos Fitogenéticos* (CRF-INIA; Alcalá de Henares, Spain).

Periodic monitoring of the viability of the seeds stored in germplasm banks is essential for determining when accessions require regeneration. This is usually undertaken via germination assays performed under optimum conditions in an effort to ensure that all viable seeds germinate (Davies *et al.*, 2015). These assays normally follow the standard protocols published by the International Seed Testing Association (ISTA) (FAO, 2014). This body tries to standardise procedures for testing internationally traded seeds, and is responsible for the International Rules for Seed Analysis. However, these rules mainly focus on crops (ISTA, 2017) and therefore on varieties that show a large degree of homogeneity.

Estimating the viability of seeds via germination is more difficult in wild species than in cultivated plants. Seeds of wild plants commonly undergo dormancy, and appreciable variation may exist between populations of the same species in terms of seed germination requirements (Anderson & Milberg, 1998; Baskin & Baskin, 2014; Martín & Guerrero, 2014). Dormancy is a key feature for successful colonization and establishment, enabling seeds to avoid germination during periods that are not favourable for the further development of the plants. In crop species, sowing and successive harvesting drastically change selective pressures from those operating under natural conditions. Thus, throughout domestication process and post-domestication evolution most of the seed dormancy mechanisms are quickly removed (De Wet & Harlan, 1975). Domestication of temperate grasses has mainly been in the past 250 years and systematic selection is little over a century old (Batello et al., 2007); therefore, dormancy phenomena are still present in many cultivars of these plants (Adkins et al., 2002).

Although the literature on germination and dormancy in seeds is ample (Bewley, 1997), many of the processes that determine seed dormancy and germination are not yet fully understood (Chahtane *et al.*, 2017). The two basic dormancy types encountered in seeds of grass species are embryo dormancy and coat-imposed dormancy. Endogenous embryo dormancy is generally considered the result of a delicate balance between inhibitors and promotors (primordially abscisic acid and gibberellins, respectively). Tissues surrounding the embryo may cause a limitation to gas exchange and can also maintain seed dormancy by being either the source of inhibitors or by limiting the escape of inhibitors from the seed. (McDonald *et al.*, 1996; Adkins *et al.*, 2002). Grass seed dormancy is normally overcome or reduced by after-ripening under certain environmental conditions. Many cool season grasses require a warm-dry period after seed shedding, while cool-moist conditions are usually necessary to promote germination of warm-season species (Baskin & Baskin, 1998).

Genetics and mother plant environment during seed maturation are the most important factors controlling the variation in seed dormancy and germination requirements within and between populations (Baskin & Baskin, 2014). This variation must be considered when testing the germination requirements of a wild species (Anderson & Milberg, 1998).

Many of the germination studies involving the genus *Festuca* have been performed on commercial cultivars and selected lines of forage and turf species (Boyce *et al.*, 1976; Danielson & Toole, 1976; Hill *et al.*, 1985; Larsen *et al.*, 2004; Lu *et al.*, 2008; Stanisavljević *et al.*, 2010; Sharifiamina *et al.*, 2016), primarily on tall fescue. Seed germination on wild populations of the genus *Festuca* has been also addressed in several papers, mainly on native species of the American continent (Doescher *et al.*, 1985; Romo *et al.*; 1991; Grilz *et al.*, 1994; Qiu *et al.*, 2010; López *et al.*, 2019). However, only a limited number of studies have investigated fescue seed biology on European populations and none of them has covered southern European areas (Willians, 1983; Chorlton *et al.*, 1997).

Since seed testing is destructive and labour- and resource-intensive, knowledge of the physiological mechanisms underlying germination is essential if efficient procedures are to be developed for monitoring seed viability in genebanks. The aim of the present work was to determine the germination requirements of the seeds from different wild populations of fescues collected in the Iberian Peninsula, and to compare and contrast them with the assay conditions proposed by the ISTA (2017).

Materials and methods

Plant material

Seeds from eight wild populations of different species of *Festuca*, all from northwestern Spain, were examined (Table 1). Given the difficulty in identifying the exact species of narrow-leaved fescues, this material was treated at the 'group' level as belonging to either *Festuca* gr. *ovina* or *Festuca* gr. *rubra* (Huff & Palazzo, 1998; Oliveira *et al.*, 2008). Tall fescue (*Lolium arundinaceum* (Schreb) Darbysch syn. *Festuca arundinacea* Schreb and *Schedonorus arundinaceus* (Schreb.) Dumort) can be considered

Accession n ^{o[1]} Inventory n ^{o[2]}		Origin	Latitude	Longitude	Altitude (m)	
F. gr. ovina						
1300	NC074812	Pesoz (Asturias)	43° 15' N	6° 52' W	331	
1518	NC072091	Barreiros (Lugo)	43° 32' N	7° 15' W	35	
2732A	NC109946	Abegondo (A Coruña)	43° 13' 12" N 8° 15' 0" W		33	
F. gr. rubra						
1303	NC074815	Puebla de Lillo (León)	43° 7' N	5° 14' W	1490	
1316	NC074828	Ribadeo (Lugo)	43° 31' N	7° 3' W	30	
F. gigantea (L.) Vill.						
1599	NC109942	Cuntis (Pontevedra)	42° 37' 48" N	8° 34' 48" W	250	
1652	NC109943	Larouco (Ourense)	42° 22' 48" N	7° 10' 12" W	325	
L. arundinaceum (Schre	b) Darbysch.					
2842	NC109944	Paderne (A Coruña)	43° 17' 2" N	8° 10' 0" W	178	

Table 1. Identification codes and origin of the fescue accessions studied.

^[1] Accession number in the CIAM collection. ^[2]Internal code used by the Spanish National Inventory of Plant Genetic Resources.

a species complex consisting of three major (continental, mediterranean and rhizomatous) morphotypes (Hand *et al.*, 2010). In this work, the tall fescue population is hereinafter named *Lolium arundinaceum*.

All the accessions studied were multiplied in the same year in isolated micro-greenhouses at the CIAM (López-Díaz & Calvete, 2016). Sowing was performed in October-November 2015, and harvesting performed in June and September of 2016. The harvested seeds were stored in the dark at 5°C until being used in germination assays.

Germination assays

Germination assays were performed in quadruplicate in 90 mm Petri dishes at the *Centro de Recursos Fitogenéticos* (CRF-INIA) over January-May 2017; all replicates involved 25 seeds. Seeds were cleaned to leave only the grain, lemma and palea, and care was taken to avoid selecting empty seeds. Seeds were placed on 155 g m⁻² paper within the dishes, moistened with 2.5 mL of distilled water. The dishes were then incubated in controllable light/ temperature chambers, adding water whenever necessary. Chamber light was provided by cool white fluorescent tubes (36W).

Assays were performed under constant temperature conditions of 10°C, 15°C and 20°C, as well as under alternating temperature conditions of 10/20°C and 20/30°C, all under a 8/16 h light/dark photoperiod. In these latter assays the higher temperature coincided with the 8 h period of light (ISTA, 2017).

Under the $20/30^{\circ}$ C conditions (those recommended by the ISTA for all species of *Festuca* (ISTA, 2017), germination assays were also performed 1) in total darkness, 2) with cold stratification, and 3) with the application of gibberellic acid (GA₃). For the dark germination assays, the Petri dishes were wrapped in aluminium foil, with exposure to light minimised during counting. The last two treatments were intended to break any dormancy. Cold stratification was performed maintaining the seeds at 5°C on the same kind of paper as above (moistened in the same way) for seven days (ISTA, 2017). GA₃ was applied with the first 2.5 mL of water (concentration 500 mg/L).

Counts of germinated seeds were made every 1-3 days. Seeds were deemed to have germinated when the emerged radicle reached \geq 3 mm in length. In general, the assays ran for 21 days (ISTA, 2017), although at 10°C they were extended to 27 days when germination events were observed close to the 21 day. At the end of the assays, non-germinated seeds were gently pressed using forceps, and classified as empty, dead or fresh (ISTA, 2017). Seeds that remained firm and sound were considered viable -fresh- and soft or rotten seeds were accounted as dead seeds. The number of empty seeds (non- true seeds) were excluded from calculation of final germination percentages.

Data analysis

A full parametric time-to event model for interval-censored data was used to examine the results, employing a three parameter log-logistic function with a zero lower limit to fit the data (Ritz *et al.*, 2013). This method of analysis, which requires no assumptions be made, is well adapted to the present type of data and the object of investigation (Onofri *et al.*, 2010, 2011; McNair *et al.*, 2012). Other methods traditionally used in such studies, including those to check whether assumptions have been respected, are generally inadequate (Scott *et al.*, 1984; Warton & Hui, 2011; Sileshi, 2012). For each population and treatment, maximum percentages of germination (Gmax) and the time to reach a percentage "n" of germinated seeds (t_n) were estimated via the fitted functions; t_{50} was used in the temperature assays and t_{25} for all other treatments in order to compare the largest possible number of curves (Soltani *et al.*, 2015). Significance was set at *p*<0.05 for all pairwise comparisons.

All procedures were undertaken using R (R Core Team, 2017), employing the "drm" function of the "drc" package (Ritz *et al.*, 2015).

Results

Figures 1 to 4 show the results of the germination assays performed under the different conditions. All populations returned germination percentages of >85% under some set of conditions without additional dormancy breaking treatment. The fraction of dead seeds was small, with an overall average of 5.5%. Tables 2 and 3 show the estimated Gmax and t_n values for the different germination temperatures and treatments respectively. In cases in which the germination rate had not stabilised by the end of the assay (*Festuca* gr. *ovina* 1300 - GA₃, darkness; *F.* gr. *ovina* 2732A - 20/30°C), the Tables 2-3 show the unadjusted values obtained in the assays (in such cases abnormally high germination percentages are predicted when extrapolating beyond the study period).

For *Festuca* gr. *ovina*, the highest Gmax values were achieved under the 10/20°C and 15°C conditions (Table 2), with no significant difference between them; nor was any difference seen in this respect between its three representative populations (1518, 2732A and 1300). Similar Gmax values were also achieved at 10°C, although

for population 2732A the difference between the 10°C and 15°C conditions (90.3% and 98%, respectively) was significantly different. At 20°C the Gmax was significantly lower than at 15°C in populations 1518 and 2732A. The 20/30°C conditions were clearly unfavourable in all cases; in population 1300 no seeds germinated at all, and in 1518 and 2732A less than 50% did so (Fig. 1, Table 2). In all three *Festuca* gr. *ovina* populations, the t_{50} value fell as the temperature increased up to 15°C, but rose significantly at 20°C in *Festuca* gr. *ovina* 1300 and 2732A.

Both populations of *Festuca* gr. *rubra* (1300 and 1316) behaved in a manner very similar to the *Festuca* gr. *ovina* populations (Fig. 2, Table 2), with the highest Gmax values reached under the 10°C, 10/20°C and 15°C conditions. In addition, the t_{50} values were clearly higher at 10°C. At 20°C the germination rate was significantly lower than at 15°C in population 1316, while the 20/30°C conditions were clearly unfavourable to both populations.

For the *F. gigantea* populations (1599 and 1652) no differences were seen in Gmax at 10°C, 10/20°C, 15°C and 20°C. Again, the value of t_{50} fell with rising temperature. Under the 20/30°C conditions, a significant reduction in Gmax was seen, especially for population 1652 (Fig. 3, Table 2).

The single population of *L. arundinaceum* (2842) behaved differently to the other populations, reaching Gmax (96-98%) under all temperatures except the coolest (10°C). The t_{50} was lowest under the 20°C and 20/30°C conditions. At 10°C, the germination rate was clearly inferior (Fig. 4, Table 2).

The 20/30°C/dark germination conditions had an inhibitory effect on germination compared to the regular 20/30°C conditions for the populations of *F*. gr. *ovina* and *F*. gr. *rubra*. Indeed, the germination rate was lower and

Accession -		Gmax (%)					t ₅₀ (days)				
	10°C	10/20°C	15°C	20°C	20/30°C	10°C	10/20°C	15°C	20°C	20/30°C	
F. gr. ovina											
1300	78.9 ab	85.6 a	74.7 ab	62.3 b	0.0 *	15.1 b	11.7 a	11.1 a	17.4 b	-	
1518	96.5 ab	96.0 ab	99.0 a	89.5 b	46.5 c	12.4 c	8.5 b	7.3 a	7.1 a	-	
2732A	90.3 b	96.0 ab	98.0 a	88.3 b	25.8 *	12.8 c	8.1 b	6.4 a	7.6 b	-	
F. gr. rubra											
1303	93.6 a	93.0 a	96.0 a	89.1 a	38.1 b	13.4 c	8.3 b	7.5 a	7.1 a	-	
1316	90.9 a	96.0 a	97.0 a	76.0 b	23.6 c	14.3 c	8.4 b	7.7 a	8.5 ab	-	
F. gigantea											
1599	96.9 a	99.0 a	95.0 ab	93.9 ab	88.1 b	10.8 e	6.6 d	5.6 c	4.3 b	3.5 a	
1652	84.7 a	91.0 a	90.0 a	86.5 a	46.4 b	9.8 d	7.5 c	6.8 b	5.0 a	-	
L. arundinaceum											
2842	52.3 b	98.0 a	98.0 a	97.0 a	95.9 a	17.4 d	5.8 c	4.6 b	3.2 a	3.5 a	

Table 2. Maximum germination percentages (Gmax) and t_{50} values obtained for the seeds of different fescue accessions at different temperatures. Values were estimated from fitted curves.

* Unadjusted value (*i.e.*, as recorded) (see Results). Values with the same letter within accessions are not significantly different (p>0.05).

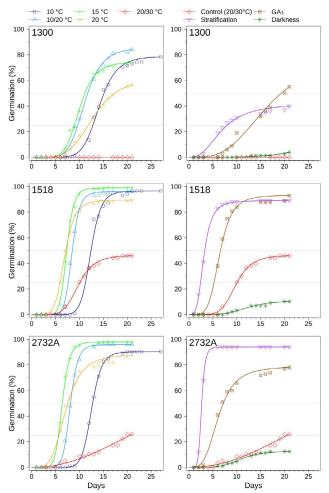


Figure 1. Effect of different temperatures (left), darkness, and dormancy breaking treatments (right) on the seed germination rate of three populations of *Festuca* gr. *ovina*.

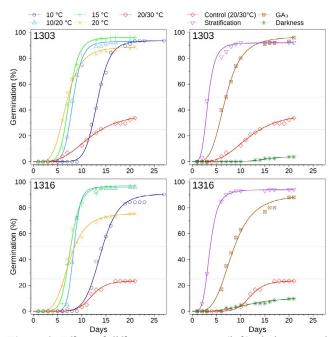


Figure 2. Effect of different temperatures (left), darkness, and dormancy breaking treatments (right) on the seed germination rate of two populations of *Festuca* gr. *rubra*.

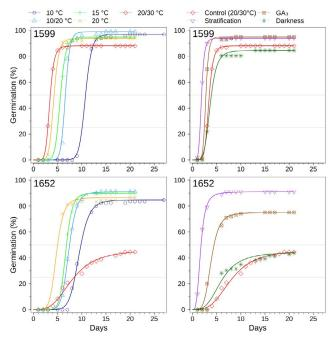


Figure 3. Effect of different temperatures (left), darkness, and dormancy breaking treatments (right) on the seed germination rate of two populations of *Festuca gigantea*.

 t_{25} not reached until later (Table 3, Figs. 1 and 2). For the *F*. gr. *rubra* populations,the differences did not reach significance (Table 3). This is probably due to an imperfect performance of the parametric time-to event model and a high degree of uncertainty (wide confidence intervals) when germination rates are low. For the populations of *F. gigantea* and *F. arundinacea*, no significant differences were seen between the 20/30°C/dark and 20/30°C conditions with respect to Gmax or t_{25} values.

The dormancy-breaking treatments (GA₃ and cold stratification) had a marked stimulatory effect on all the examined populations (Figs. 1-3). The population of *L. arundinaceum* was not subjected to these treatments since its germination rate was very high (95.9%) under the standard 20/30°C conditions. In all cases the germination rate was higher with cold stratification, and the t_{25} values obtained were significantly lower (Table 3). The Gmax was similar under both sets of conditions, with significant differences seen only between *F.* gr. *ovina* 2732A and *F. gigantea* 1652.

Discussion

The use of adequate germination protocols is essential in germplasm bank management. Only then can viability monitoring be reliably performed. Ideally, all the viable seeds in a test sample should germinate, which demands that the germination conditions be optimum and any dormancy phenomena overcome. Given the large number of assays that have to be performed, and the generally

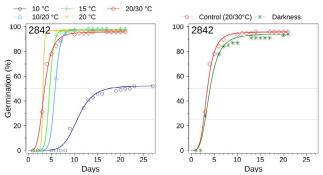


Figure 4. Effect of different temperatures (left), darkness, and dormancy breaking treatments (right) on the seed germination rate of a population of *Lolium arundinaceum*.

limited resources of germplasm banks, it is essential that procedures require the least effort possible. Moreover, rapid germination reduces the possibility of contamination by saprophytic microorganisms. Given that the number of seeds preserved is commonly quite small, especially for wild species, material is not wasted if assays doomed to failure can be avoided.

Temperature is one of the most relevant factors that regulate seed germination and dormancy. In the present work, the reduction in germination at 20/30°C was common for all the narrow-leaved fescues (*F. gr. rubra, F. gr. ovina*) and for *F. gigantea* This results are similar to those previously reported. Kearns & Toole (1939), and Williams (1983) both obtained higher germination rates for *Festuca rubra* at 10-20°C than at higher temperatures. The different behaviour of tall fescue (*L. arundinaceum*), which showed a clear fall in germination at 10°C, also agrees with studies reporting an optimum germination temperature ranging from 20°C to 30°C (Hill *et al.*, 1985; Lu *et al.*, 2008; Sharifiamina *et al.*, 2016).

Many cool-season grass seeds have a light requirement for optimum germination. The light-absorbing pigment phytochrome can detect the difference in light quality and maintain seed dormancy under a leafed canopy until gaps in the vegetation are encountered (McDonald et al., 1996). In contrast, in several grass species, e.g. Festuca hallii, the prolonged exposure to light can decrease germination rates and ability of seeds to germinate, especially at low water potentials (Mollard & Naeth, 2014). In our study, the presence of light under the standard 20-30°C conditions appeared to be a positive influence on germination in the narrow-leaved fescues. A stimulatory effect of light is also reported in F. rubra and F. arundinaca (Danielson & Toole, 1976; Williams, 1983). Therefore, for seed germination testing, photoperiod conditions are advisable for most fescues and related species.

Although high percentages of germination were obtained under some temperature conditions, *F.* gr. *ovina*, *F.* gr. *rubra* and *F. gigantea* showed non-deep physiological dormancy at suboptimal temperatures. The existence of seed dormancy limited to a range of conditions is usually termed conditional or relative dormancy; its function is to prevent germination until conditions are more suited to plant development (Baskin & Baskin, 2004). In the above taxa, GA₃ and stratification at 5°C for 7 days efficiently promoted germination at 20/30°C. The positive effect of cold stratification on germination has previously been reported for *F. rubra* (Kearns & Toole, 1939), *F. gigantea* (Chorlton *et al.*, 1997) and *F. arundinacea* (Boyce *et al.*, 1976).

Table 3. Maximum germination percentages (Gmax) and t_{25} values obtained for the seeds of different fescue accessions germinated at 20-30°C, with different treatments to break dormancy. Values were estimated from the fitted curves.

Accession		Gma	ıx (%)		t ₂₅ (days)				
	Strat.	GA ₃	Dark	Control	Strat.	GA _{3.}	Dark	Control	
F. gr. ovina									
1300	42.2 b	55.0 *	4.0 *	0.0 *	8.0 a	13.0 b	-	-	
1518	89.1 a	93.2 a	11.1 c	46.5 b	2.4 a	5.2 b	-	10.0 c	
2732A	94.0 a	78.9 b	13.0 c	25.9 *	2.3 a	5.0 b	-	20.6 *	
F. gr. rubra									
1303	92.0 a	97.0 a	4.0 b	38.2 b	2.6 a		-	14.1 c	
1316	94.0 a	90.3 a	11.1 b	23.6 b	2.9 a	6.5 b	-	-	
F. gigantea									
1599	94.0 a	95.0 a	84.5 b	88.1 ab	1.6 a	2.5 b	3.1 c	3.0 c	
1652	91.0 a	75.0 b	44.5 c	46.4 c	1.3 a	3.3 b	6.5 c	8.4 c	
L. arundinaceum									
2842	-	-	94.2 a	95.9 a	-	-	3.0 a	2.7 a	

* Unadjusted value (recorded directly during the assays (see Results). Values with the same letter within accessions are not significantly different (p>0.05). Strat.: cold stratification at 5°C for 7 days; GA₃: exposure to gibberellic acid; Dark: germination without light; Control: no treatment.

The taxa examined in the present work belong to the 'cold season grasses'. The seeds produced by the members of this group commonly show after-ripening or post-harvest dormancy, which prevents them from germinating soon after their dispersal or collection at the start of summer. This dormancy fades over the next few months, allowing germination after the dry season has passed. The exposure of seeds to high after-ripening temperatures favours their exit from this kind of dormancy (Baskin & Baskin, 1998; Steadman et al., 2003). Post-harvest dormancy among members of Festuca has been known for decades (Kearns & Toole, 1939). Stanisavljević et al. (2010) reported F. arundinacea, F. pratensis and F. rubra to show high germination percentages three to four months after seed collection. In the present work, the populations of F. gr. ovina and F. gr. rubra still showed relatively high percentages of dormant seeds at 20/30°C even at 4-11 months post-harvest (when the assays were performed); their storage at low temperature could have contributed to the maintenance of dormancy (Chorlton et al., 1997). It should also be noted that in the above work performed by Stanisavljević et al. (2010), the seeds were subjected to cold stratification for 5 days, which very probably reduced the intensity of their dormancy. It is not improbable that the seeds of the present population of tall fescue, which showed no reduction in germination at 20/30°C, experienced a degree of post-harvest dormancy before the assay was performed.

The differences seen between L. arundinaceum and the remaining taxa might be associated with the environmental conditions under which natural emergence and germination occur. In temperate climates, the germination of fescues usually takes place in autumn; the seed bank that builds up in the soil during the summer is practically absent by the winter (Thompson & Grime, 1979; Gibson & Newman, 2001). The capacity of L. arundinaceum seeds to germinate at higher temperatures than those of the other taxa might be related to its better adaptation to hot, dry conditions (Cross *et al.*, 2013). This might favour earlier emergence and aid in the colonisation of disturbed ground, which is usually warmer.

The present results not only reveal inter-specific variation in terms of germination and dormancy, but also differences between populations of the same species. This might be due to differences in the environmental conditions of the mother plants during seed development or to genetic factors associated with selection pressures at work in their habitats (Lord, 1994; Chorlton *et al.*, 1997; Anderson & Milberg, 1998). However, since all the seeds used in the present work were produced by multiplication in the same place and in the same year, the differences seen between the populations of *F.* gr. *ovina* and *F. gigantea* are more likely to have a genetic explanation. Compared to the other members of their groups, the smaller percentages of germination recorded at high temperatures for *F.* gr. *ovina* 1300 and *F. gigantea* 1652 might be explained by their adaptation to their place of origin (further from the coast and at higher altitude, Table 1). However, the coastal and montane populations of *F.* gr. *rubra* showed very little difference in their germination behaviour.

The rules published by ISTA (2017) for all species of Festuca indicate that germination assays be performed at 15/25° or 20/30°C, with cold stratification if needed. However, in the present work, and with the exception of L. arundinaceum, the 20/30°C conditions were those associated with the smallest Gmax values when no cold stratification was provided. Indeed, even when such stratification was provided, only 55% of the F. gr. ovina 1300 seeds assayed had germinated by day 21. The present Gmax results indicate the optimum temperature for the germination of fescue seeds to be around 15°C, with no significant differences between the constant 15°C and the alternating $10/20^{\circ}$ C conditions. In the narrow-leaved fescues, the t₅₀ values were generally smaller at 15°C although similar to those obtained at 20°C. For F. gigantea, germination was slightly earlier under the 20°C conditions that at 15°C. Finally, L, arundinaceum germinated most rapidly under the 20°C and 20/30°C conditions.

The present results could help germplasm banks improve the viability monitoring of their pasture grass seeds. The optimum germination temperature for wild fescue seeds would appear to be 15 or 20°C depending on the species. However, only a limited number of populations was examined; it may be that greater variation in this and in the degree of dormancy would be seen across a larger number. Cold stratification is recommended when apparently viable but dormant seeds ("fresh seeds") remain at the end of an assay. Indeed, this could be performed a posteriori for the non-germinated seeds, thus avoiding the need to repeat the entire assay.

Acknowledgements

The authors thank the CIAM and especially Julio Enrique López Díaz and Gonzalo Flores Calvete, for providing the seeds used in this work, and for information regarding their multiplication. Adrian Burton is thanked for editing the English manuscript.

References

Adkins SW, Bellairs SM, Loch DS, 2002. Seed dormancy mechanisms in warm season grass species. Euphytica 126: 13-20. https://doi.org/10.1023/A:1019623706427

Anderson L, Milberg P, 1998. Variation in seed dormancy among mother plants, populations and years of seed collection. Seed Sci Res 8: 29-38. https://doi. org/10.1017/S0960258500003883

- Baskin CC, Baskin JM, 1998. Ecology of seed dormancy and germination in grasses. In: Population biology of grasses; Cheplick GP (ed.). pp. 30-83. Cambridge Univ Press, UK. https://doi.org/10.1017/ CBO9780511525445.004
- Baskin CC, Baskin JM, 2004. A classification system for seed dormancy. Seed Sci Res 14: 1-16. https://doi. org/10.1079/SSR2003150
- Baskin CC, Baskin JM, 2014. Seeds: Ecology, biogeography, and evolution of dormancy and germination. Academic Press, Cambridge, UK, 666 pp.
- Batello C, Mannetje LT, Suttie J, 2007. Plant genetic resources of grassland and forage species. Background Study Paper No. 40. FAO, Commission on Genetic Resources for Food and Agriculture. http://www.fao. org/tempref/docrep/fao/meeting/014/k0182e.pdf [20 Nov 2019].
- Bewley JD, 1997. Seed germination and dormancy. The Plant Cell 9: 1055-1066. https://doi.org/10.1105/ tpc.9.7.1055
- Boyce KG, Cole DF, Chilcote DO, 1976. Effect of temperature and dormancy on germination of tall fescue. Crop Sci 16 (1): 15-18. https://doi.org/10.2135/cropsci1976.0011183X001600010004x
- Chahtane H, Kim W, Lopez-Molina L, 2017. Primary seed dormancy: a temporally multilayered riddle waiting to be unlocked. J Exp Bot 68: 857-869. https:// doi.org/10.1093/jxb/erw377
- Chorlton KH, Marshall AH, Thomas ID, 1997. Germination requirements and dormancy in *Festuca gigantea* (L.) Vill. populations. In: Basic and applied aspects of seed biology; Ellis RH *et al.* (eds.). pp. 279-287. Springer, Dordrecht, The Netherlands. https://doi.org/10.1007/978-94-011-5716-2_31
- Cross JW, Bonos SA, Huang BR, Meyer WA, 2013. Evaluation of heat and drought as components of summer stress on tall fescue genotypes. HortScience 48 (12): 1562-1567. https://doi.org/10.21273/HORTS-CI.48.12.1562
- Danielson HR, Toole VK, 1976. Action of temperature and light on the control of seed germination in Alta tall fescue (*Festuca arundinacea* Schreb.). Crop Sci 16: 317-320. https://doi.org/10.2135/cropsci1976.0011183X001600030001x
- Davies R, Di Sacco A, Newton R, 2015. Germination testing: procedures and evaluation. Technical Information Sheet 13a. Royal Botanic Gardens. Kew, UK. 4 pp.
- De Nova PJ, Monte JG, Soler C, 2006. Genetic relationships within and among Iberian fescues (*Festuca* L.) based on PCR-amplified markers. Genome 49: 1170-1183. https://doi.org/10.1139/g06-077
- De Wet JMJ, Harlan JR, 1975. Weeds and domesticates: Evolution in the man-made habitat. Econ Bot 29: 99-108. https://doi.org/10.1007/BF02863309

- Doescher P, Miller R, Winward A, 1985. Effects of moisture and temperature on germination of Idaho fescue. J Range Manage 38: 317-320. https://doi. org/10.2307/3899411
- FAO, 2010. The second report on the state of the world's plant genetic resources for food and agriculture. FAO, Rome. 402 pp.
- FAO, 2014. Genebank standards for plant genetic resources for food and agriculture. FAO, Rome. 182 pp.
- Gibson DJ, Newman JA, 2001. *Festuca arundinacea* Schreber (F. elatior L. ssp. arundinacea (Schreber) Hackel). J Ecol 89 (2): 304-324. https://doi.org/10.1046/j.1365-2745.2001.00561.x
- Grilz PL, Romo JT, Young JA, 1994. Comparative germination of smooth brome and plains rough fescue. Prairie Naturalist 26: 157-170.
- Hand ML, Cogan NOI, Stewart AV, Forster JW, 2010. Evolutionary history of tall fescue morphotypes related to molecular phylogenetics of the *Lolium-Festuca* species complex. BMC Evol Biol 10: 303. https:// doi.org/10.1186/1471-2148-10-303
- Hill MJ, Pearson CJ, Kirby AC, 1985. Germination and seedling growth of prairie grass, tall fescue and Italian ryegrass at different temperatures. Aust J Agr Res 36: 13-24. https://doi.org/10.1071/AR9850013
- Huff DR, Palazzo AJ, 1998. Fine Fescue species determination by laser flow cytometry. Crop Sci 38 (2): 445-450. https://doi.org/10.2135/cropsci1998.0011183X003800020029x
- ISTA, 2017. International rules for seed testing 2017. The International Seed Testing Association (ISTA). Bassersdorf, Switzerland.
- Kearns V, Toole EH, 1939. Temperatures and other factors affecting the germination of fescue seed. USDA Tech Bull No.638. Washington DC, USA.
- Larsen S, Bailly C, Côme D, Corbineau F, (2004). Use of the hydrothermal time model to analyse interacting effects of water and temperature on germination of three grass species. Seed Sci Res 14 (1): 35-50. https:// doi.org/10.1079/SSR2003153
- López Díaz JE, Oliveira Prendes JA, González Arráez E, 2010. Los recursos fitogenéticos de especies pratenses en Galicia. Pastos 40 (1): 5-27.
- López-Díaz JE, Calvete GF, 2016. Sistemas de multiplicación de semilla en ambientes controlados: tecnología de micro invernaderos desarrollada en el CIAM. Afriga 124: 116-124.
- López AS, Marchelli P, Batlla D, López DR, Arana MV, 2019. Seed responses to temperature indicate different germination strategies among *Festuca pallescens* populations from semi-arid environments in North Patagonia. Agr For Meteorol 272-273: 81-90. https://doi. org/10.1016/j.agrformet.2019.04.002
- Lord JM, 1994. Variation in *Festuca novae-zelandiae* (Hack) Cockayne germination behavior with altitude

of seed source. New Zeal J Bot 32 (2): 227-235. https://doi.org/10.1080/0028825X.1994.10410369

- Lu H, Shen J, Jin XQ, Hannaway D, Daly C, Halbleib MD, 2008. Determining optimal seeding times for tall fescue using germination studies and spatial climate analysis. Agr For Meteorol 148 (6-7): 931-941. https:// doi.org/10.1016/j.agrformet.2008.01.004
- Martín I, Guerrero M, 2014. Effect of sulphuric acid scarification on seed accessions of cluster clover (*Tri-folium glomeratum*) stored in a genebank. Seed Sci Technol 42 (2): 293-299. https://doi.org/10.15258/ sst.2014.42.2.18
- McDonald MB, Copeland LO, Knapp AD, Grabe DF, 1996. Seed development, germination and quality. In: Cool-season forage grasses, Agron Monogr 34; Moser LE, et al. (eds.). pp. 15-70. ASA-CSSA-SSA, Madison, WI, USA. https://doi.org/10.2134/agronmonogr34.c2
- McNair JN, Sunkara A, Frobish D, 2012. How to analyse seed germination data using statistical time-toevent analysis: non-parametric and semi-parametric methods. Seed Sci Res 22 (2): 77-95. https://doi. org/10.1017/S0960258511000547
- Mollard FPO, Naeth MA, 2014. Photoinhibition of germination in grass seed and implications for prairie revegetation. J Environ Manage 142: 1-9. https://doi. org/10.1016/j.jenvman.2014.04.007
- Oliveira JA, Gutiérrez-Villarias MI, Fernández-Casado MA, Costal-Andrade L, González-Arráez E, Bughrara SS, Afif E, 2008. Agronomic, leaf anatomy, morphology, endophyte presence and ploidy characterization of accessions of *Festuca* group *rubra* collected in northern Spain. Span J Agric Res 6 (4): 586-598. https://doi.org/10.5424/sjar/2008064-5293
- Onofri A, Gresta F, Tei F, 2010. A new method for the analysis of germination and emergence data of weed species. Weed Res 50: 187-198. https://doi.or-g/10.1111/j.1365-3180.2010.00776.x
- Onofri A, Mesgaran MB, Tei F, Cousens RD, 2011. The cure model: an improved way to describe seed germination? Weed Res 51: 516-524. https://doi.org/10.1111/j.1365-3180.2011.00870.x
- Qiu J, Bai Y, Fu YB, Wilmshurst JF, 2010. Spatial variation in temperature thresholds during seed germination of remnant *Festuca hallii* populations across the Canadian prairie. Environ Exp Bot 67: 479-486. https://doi.org/10.1016/j.envexpbot.2009.09.002
- R Core Team, 2017. R: A language and environment for statistical computing. R Foundation for Statistical Computing. Vienna, Austria. https://www.R-project. org/ [10 Aug 2019].
- Rao NK, Hanson J, Dulloo ME, Ghosh K, Novell D, Larinde M, 2007. Manual para el manejo de semillas en

bancos de germoplasma. Manuales para Bancos de Germoplasma No. 8. Bioversity International, Roma. 165 pp.

- Ritz C, Pipper CB, Streibig JC, 2013. Analysis of germination data from agricultural experiments. Eur J Agron 45: 1-6. https://doi.org/10.1016/j.eja.2012. 10.003
- Ritz C, Baty F, Streibig JC, Gerhard D, 2015. Dose-response analysis using R. PLoS ONE 10 (12): e0146021. https://doi.org/10.1371/journal.pone. 0146021
- Romo JT, Grilz PL, Buhar CJ, Young JA, 1991. Influences of temperature and water stress on germination of plains rough fescue. J Range Manage 44: 75-81. https://doi.org/10.2307/4002644
- Sharifiamina S, Moot DJ, Bloomberg M, 2016. Calculating "Hydrothermal time" to quantify seed germination of tall fescue. J New Zeal Grassl 78: 163-168. https://doi.org/10.33584/jnzg.2016.78.499
- Scott J, Jones RA, Williams WA, 1984. Review of data analysis methods for seed germination. Crop Sci 24 (6): 1192-1199. https://doi.org/10.2135/cropsci1984.0011183X002400060043x
- Sileshi GW, 2012. A critique of current trends in the statistical analysis of seed germination and viability data. Seed Sci Res 22: 145-149. https://doi.org/10.1017/ S0960258512000025
- Soltani E, Ghaderi-Far F, Baskin CC, Baskin JM, 2015. Problems with using mean germination time to calculate rate of seed germination. Aust J Bot 63: 631-635. https://doi.org/10.1071/BT15133
- Stanisavljević R, Dragićević V, Milenković J, Djukanovi-Jć L, Djokić D, Terzić D, Dodig D, 2010. Effects of the duration of after-ripening period on seed germinations and seedling size in three fescue species. Span J Agric Res 8: 454-459. https://doi.org/10.5424/sjar/2010082-1179
- Steadman KJ, Crawford AD, Gallagher RS, 2003. Dormancy release in Lolium rigidum seeds is a function of thermal after-ripening time and seed water content. Funct Plant Biol 30: 345-352. https://doi.org/10.1071/ FP02175
- Thompson K, Grime JP, 1979. Seasonal Variation in the seed banks of herbaceous species in ten contrasting habitats. J Ecol 67 (3): 893-921. https://doi. org/10.2307/2259220
- Warton DI, Hui FK, 2011. The arcsine is asinine: the analysis of proportions in ecology. Ecology 92 (1): 3-10. https://doi.org/10.1890/10-0340.1
- Williams ED, 1983. Effects of temperature, light, nitrate and pre-chilling on seed germination of grassland plants. Ann Appl Biol 103 (1): 161-172. https://doi. org/10.1111/j.1744-7348.1983.tb02752.x